The UK's leading Marine Service Company



Interim Results for the

six months ended 30 June 2015

25 August 2015



The UK's leading Marine Service Company



Summary

		H1 2015	H1 2014
revenue	(£m)	213.1	216.1
underlying operating profit *	(£m)	20.0	24.4
underlying profit before tax *	(£m)	17.8	21.9
diluted earnings per share *	(p)	29.5	34.0
dividend per share	(p)	7.80	7.10
cash conversion	(%)	96	68

- Specialist Technical, Marine Support and Tankships performed well, increasing underlying profit by 15%
- Offshore Oil significantly lower due to downturn in oil industry; swift action taken to mitigate impact
- Further bolt-on acquisitions of Subtech, National Hyperbaric, Mojo Maritime and X-Subsea assets
- Cash conversion strong
- 10% uplift to interim dividend

^{*} underlying profit is before separately disclosed items

The UK's leading Marine Service Company



Strategy

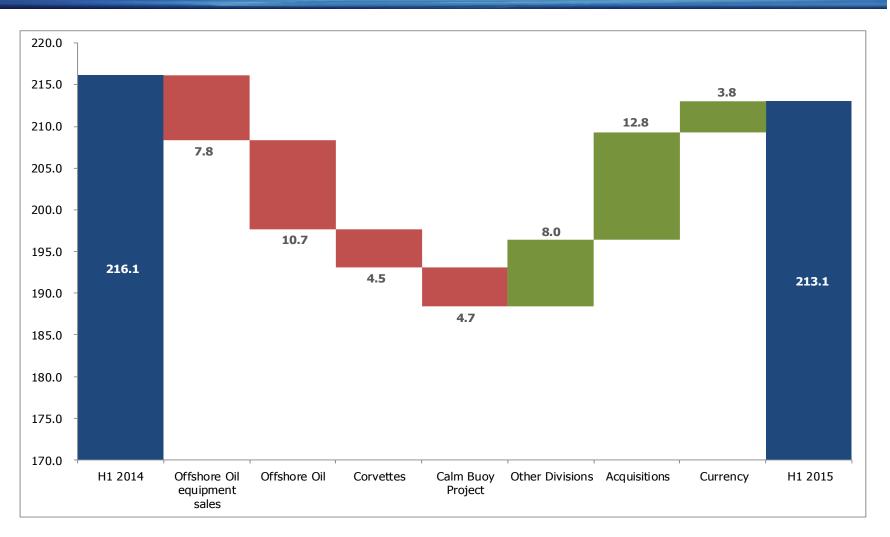


- Leveraging UK skills to the global Marine Services market
- Niche businesses
- Operating margins >10%
- Cash generative
- Value creation by exceeding 15% ROCE
- Targeting fast growing markets Far East, South America,
 Africa approx 2/3 of sales outside UK
- Bolt-on acquisitions to broaden service offering

The UK's leading Marine Service Company



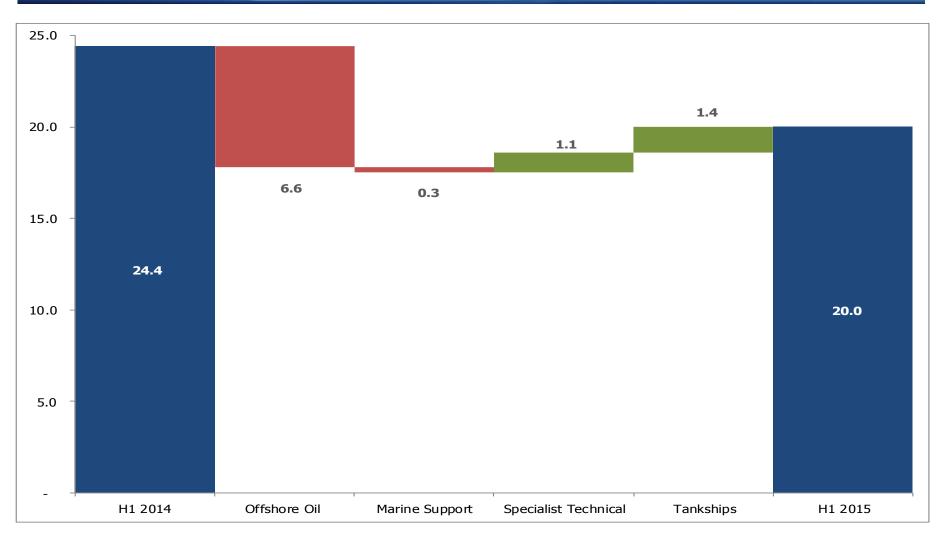
Revenue bridge



The UK's leading Marine Service Company



Operating profit bridge



The UK's leading Marine Service Company



Results by division

	Revenue £m		Underlying operating ue profit* £m		Underlying operating margin* %	
	H1 2015	H1 2014	H1 2015	H1 2014	H1 2015	H1 2014
Marine Support	87.2	82.1	7.4	7.7	8.5	9.4
Offshore Oil	36.1	55.6	5.3	11.9	14.7	21.5
Specialist Technical	63.7	51.8	5.6	4.5	8.8	8.7
Tankships	26.1	26.6	3.3	1.9	12.6	7.1
common costs			(1.6)	(1.6)		
	213.1	216.1	20.0	24.4	9.4	11.3

6

^{*} before separately disclosed items

The UK's leading Marine Service Company



Income statement, tax and earnings per share

	H1 2015	H1 2014	% change	
revenue	213.1	216.1	(1.4)	_
underlying operating profit	20.0	24.4	(18.0)	
interest	(2.2)	(2.5)	•	Lower finance cost partly offset by higher borrowings
underlying profit before tax	17.8	21.9	(18.7)	_
taxation	(2.7)	(4.2)		H1 H1
underlying profit after tax	15.1	17.7		2015 2014 £m £m
separately disclosed items	0.2	(1.1)	•	Acquisitions (0.6) (0.6) Contingent consideration 1.3 -
statutory profit after tax	15.3	16.6		Amortisation (0.5) (0.5) - 0.2 (1.1)
effective tax rate	15.3%	19.4%	•	More benefit from tonnage tax and
underlying diluted eps (p)	29.5	34.0	(13.2)	overseas rates
statutory diluted eps (p)	30.0	32.0	(6.2)	_

7

The UK's leading Marine Service Company



Cash flow

	H1 2015 £m	H1 2014 £m	_
underlying operating profit *	20.0	24.4	_
depreciation	12.2	10.2	
ebitda	32.2	34.6	Ebitda 7% lower at £32.2m
working capital	(12.0)	(15.6)	
pension / other	(1.0)	(2.5)	
operating cash flow	19.2	16.7	Cash conversion 96% (2014:68%); Averaged 98% over last 5 years
interest paid & tax	(7.4)	(6.0)	
net capital expenditure	(12.4)	(17.6)	
businesses acquired	(30.2)	(11.0)	5 businesses acquired
dividends paid to shareholders	(7.5)	(6.8)	
other	(3.0)	(3.4)	_
net	(41.3)	(28.1)	-
net debt b/f	(62.3)	(54.3)	-
net debt c/f	(103.6)	(82.4)	-

^{*} before separately disclosed items

Ω

The UK's leading Marine Service Company



Balance sheet

	30.06.15 £m	30.06.14 £m	
intangible assets	152.4	127.1	5 businesses acquired
property, plant and equipment	128.5	117.5	
investments	10.7	10.9	
working capital	63.4	58.4	
deferred consideration	(15.5)	(14.8)	c. £4m-£5m potentially payable in 2016
tax	(6.2)	(4.9)	
pensions	(20.5)	(21.2)	_
capital employed	312.8	273.0	_
net debt	(103.6)	(82.4)	_
equity	209.2	190.6	
			-
working capital:sales (%)	14%	14%	
net gearing	50%	43%	
net debt:ebitda	1.5x	1.3x	

The UK's leading Marine Service Company



Committed bank facilities at 30 June 2015

		drawn £m	available £m	expiry
Barclays £27.5m RCF	- unsecured	27.1	0.4	2019
DBS £20m RCF	- unsecured	20.0	-	2019
HSBC £20m RCF £20m RCF	- unsecured - unsecured	0.6 19.7	19.4 0.3	2019 2018
		20.3	19.7	
Lloyds TSB £30m RCF	- unsecured	21.8	8.2	2017
Handelsbanken £25.0m RCF	- unsecured	25.0	-	2020
Yorkshire £20m RCF	- unsecured	18.2	1.8	2016
		132.4	30.1	

Covenants		30.6.15	30.6.14
• net debt : EBITD	A < 3.5	1.5	1.3
· interest cover	> 3.0	15.7	14.1
· fixed charge	> 1.5	3.7	3.5

Facilities				
expiring	2016	2017	2018	2019+
£m	20	30	20	92.5

The UK's leading Marine Service Company



Defined benefit pension obligations

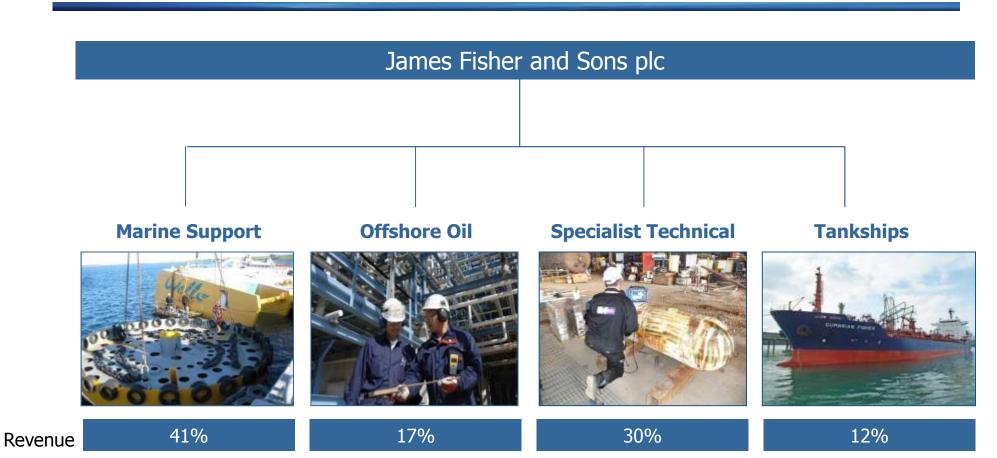
	30.06.15 £m	30.06.14 £m
Shore staff scheme	10.0	9.2
MNOPF	10.5	12.0
Total deficit	20.5	21.2

- Contributions expected to be £3.5m in 2015 (2014: £4.7m) (excluding MNRPF)
- Potential MNRPF liability circa £8m; contributions likely to start September 2015

The UK's leading Marine Service Company



James Fisher Divisions



The UK's leading Marine Service Company



Offshore Oil

	H1 2015	H1 2014
revenue (£m)	36.1	55.6
profit (£m)	5.3	11.9
margin (%)	14.7%	21.6%
ROCE (%)	8.7%	18.3%

- 2014 H1 revenue included product sales to Brazil of c.£8m
- Activity levels for maintenance work significantly reduced
- Norwegian market very quiet
- Gross margins held up well reflecting niche position
- Acted quickly to reduce overheads



The UK's leading Marine Service Company



Marine Support

	H1 2015	H1 2014
revenue (£m)	87.2	82.1
profit (£m)	7.4	7.7
margin (%)	8.5%	9.4%
ROCE (%)	13.4%	17.7%

- Revenue 6% higher
- Ship-to-ship volumes stable; licences obtained for Brazil
- Project income more H2 weighted and Leurssen contract ended 2014; Sea Eagle in H2
- Acquired Subtech Sub-saharan Africa
- JV with Ardent for marine services in Southern Africa
- Acquired Mojo Maritime and X-Subsea assets
- Renewables progress
 - Meygen tidal installation
 - Marine support for OFTO



The UK's leading Marine Service Company



Specialist Technical

	H1 2015	H1 2014
revenue (£m)	63.7	51.8
profit (£m)	5.6	4.5
margin (%)	8.8%	8.7%
ROCE (%)	16.6%	16.4%

- Revenue up 23%, underlying operating profit up 24%
- Good progress in delivering strong order book
- New orders won in saturation diving and defence markets and awaiting confirmation of significant orders in 2nd half
- Impacted by sanctions on Russia
- Acquired National Hyperbaric which consolidates offering in hyperbaric reception and testing
- Nuclear order book further enhanced



The UK's leading Marine Service Company



Tankships

	H1 2015	H1 2014
revenue (£m)	26.1	26.6
profit (£m)	3.3	1.9
margin (%)	12.6%	7.1%
ROCE (%)	27.0%	12.2%

- 74% increase in underlying operating profit
- Improvement in vessel utilisation
- Stable demand
- Two vessels on charter to MoD
- Cattedown Wharf volumes up



The UK's leading Marine Service Company



Outlook

- Broad geographical and market exposure
- Continued focus on niche capabilities with good opportunities in the growing marine markets of Asia Pacific, Africa and South America
- Bolt on acquisitions benefit second half with further opportunities available
- Well placed to provide good growth and value to shareholders
- Trading in H2 anticipated to be slightly below the comparable period last year

The UK's leading Marine Service Company



Disclaimer

This presentation is confidential and is delivered to interested parties for information only. It is delivered solely on the basis that neither the whole nor any part of the information contained in this presentation may be disclosed to, or used or relied upon by, any other person or used for any purpose without the prior written consent of James Fisher and Sons plc (JFS).

The information contained in this presentation, and upon which this presentation is based, has been derived from publicly available information. None of the information on which this presentation is based has been independently verified. Accordingly, neither JFS nor any member of JFS nor any of its connected persons makes any representation or warranty, assurance or undertaking, express or implied, with respect to the accuracy, adequacy, completeness or reasonableness of the presentation or of the information contained in the presentation, or on which the presentation is based, or that this information remains unchanged after the issue of this presentation.

This presentation is not to be construed as carrying the endorsement of JFS or any of its connected persons. Consequently, neither JFS nor any of its connected persons accepts any responsibility or liability to any person to whom the presentation is made available for the accuracy, adequacy, completeness or reasonableness of the information contained in it or otherwise.

The presentation is not intended to recommend any strategic decision by JFS or any of its connected persons and should not be considered as a recommendation supporting any of the options discussed herein by any member of JFS or any of its connected persons. Each person to whom the presentation or any part thereof is made available, is responsible for and must make their own independent assessment of the presentation and of the information contained within it.

Nothing in the presentation is, or should be relied upon as a promise or representation as to the future.

James Fisher and Sons plc Fisher House, PO Box 4, Barrow in Furness, Cumbria, LA14 1HR Telephone +44 (0) 1229 615400